

Page 1 of 2

**Date Originated:** 00/00/00

**Revision:** B

Revision Date: 03/08/04

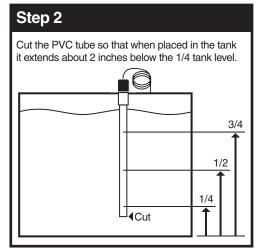
Standards No.

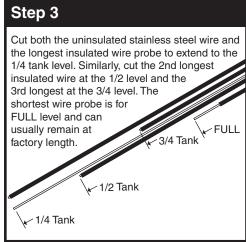
75000002

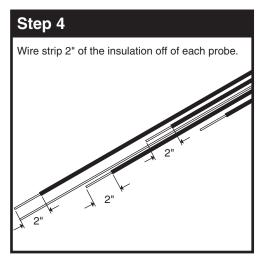
Subject: LC Water Level Monitor Cutting, Calibration and Installation Instructions

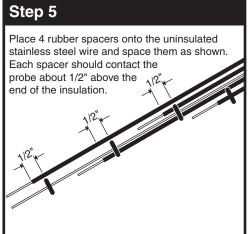
## Part 1: Cutting and Calibrating Probe

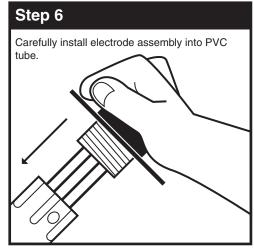
## Determine the 1/4, 1/2, and 3/4 levels of the tank. T-shaped, elliptical, or cylindrical tanks may require volume calculations to accurately determine these levels.

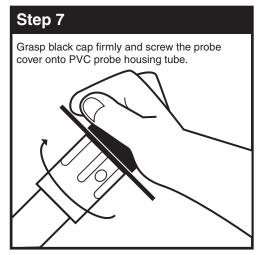


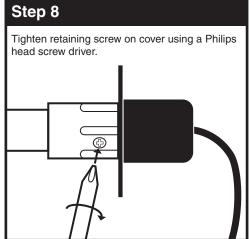












Part 2: LC System Installation on Back